PIN MOUNTING MODULAR ASSEMBLY INDEX



PAGE	DATE	NAAMS CODE	DESCRIPTION
<u>V-1</u>	08/01/06		Pin Mounting Modular Assembly Index
<u>V-1.1</u>	08/01/06		Pin Mounting Modular Assembly Index
<u>V-2</u>	08/01/06		Pin Mounting Assembly Keysheet 2 - Way Adjustable Assemblies
<u>V-2.1</u>	08/01/06		Pin Mounting Assembly Keysheet 2 - Way Adjustable Assemblies
<u>V-2.2</u>	08/01/06		Pin Mounting Assembly Keysheet 4 - Way Adjustable Assemblies
<u>V-3</u>	08/01/06		Pin Mounting Assembly Keysheet 2 & 4 - Way Adjustable Assemblies
<u>V-4</u>	08/01/06	P1A2C, P1A2S P1B2C, P1B2S	Pin Mounting Assembly 2 - Way Adjustable Assembly
<u>V-5</u>	08/01/06	P1C2C, P1C2S P1D2C, P1D2S	Pin Mounting Assembly 2 - Way Adjustable Assembly
<u>V-6</u>	08/01/06	P1E2C, P1E2S P1F2C, P1F2S	Pin Mounting Assembly 2 - Way Adjustable Assembly
<u>V-7</u>	08/01/06	P1G2C, P1G2S P1H2C, P1H2S	Pin Mounting Assembly 2 - Way Adjustable Assembly
<u>V-8</u>	08/01/06	P2A2C, P2A2S	Pin Mounting Assembly 2 - Way Adjustable Assembly
<u>V-9</u>	08/01/06	P2B2C, P2B2S P2C2C, P2C2S	Pin Mounting Assembly 2 - Way Adjustable Assembly
<u>V-10</u>	08/01/06	P2D2C, P2D2S P2E2C, P2E2S	Pin Mounting Assembly 2 - Way Adjustable Assembly
<u>V-11</u>	08/01/06	P2F2C, P2F2S P2G2C, P2G2S	Pin Mounting Assembly 2 - Way Adjustable Assembly
<u>V-12</u>	08/01/06	P3A2C, P3A2S P3B2C, P3B2S	Pin Mounting Assembly 2 - Way Adjustable Assembly
<u>V-13</u>	08/01/06	P3C2C, P3C2S P3D2C, P3D2S	Pin Mounting Assembly 2 - Way Adjustable Assembly
<u>V-14</u>	08/01/06	P3E2C, P3E2S P3F2C, P3F2S	Pin Mounting Assembly 2 - Way Adjustable Assembly
<u>V-15</u>	08/01/06	P1G2C, P1G2S P1H2C, P1H2S	Pin Mounting Assembly 2 - Way Adjustable Assembly
<u>V-16</u>		Reserved for future release	
<u>V-17</u>		Reserved for future release	
<u>V-18</u> <u>V-19</u>		Reserved for future release Reserved for future release	
<u>v-10</u>		reserved for infinite felease	

PIN MOUNTING MODULAR ASSEMBLY INDEX

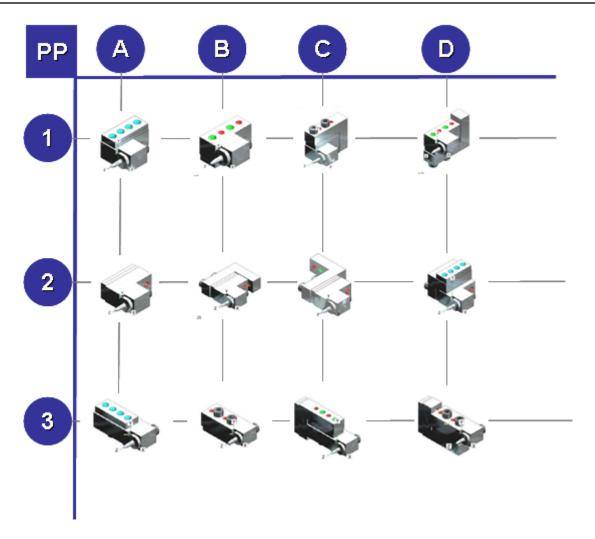


PAGE	DATE	NAAMS CODE	DESCRIPTION
<u>V-20</u>		Reserved for future release	
<u>V-21</u>		Reserved for future release	
<u>V-22</u>		Reserved for future release	
<u>V-23</u>		Reserved for future release	
<u>V-24</u>		Reserved for future release	
<u>V-25</u>		Reserved for future release	
<u>V-26</u>		Reserved for future release	
<u>V-27</u>		Reserved for future release	
<u>V-28</u>		Reserved for future release	
<u>V-29</u>		Reserved for future release	
<u>V-30</u>	08/01/06	P1N2C, P1N2S P1P2C, P1P2S	Pin Mounting Assembly 4 - Way Adjustable Assembly
<u>V-31</u>	08/01/06	P1R2C, P1R2S P1S2C, P1S2S	Pin Mounting Assembly 4 - Way Adjustable Assembly 4 - Way Adjustable Assembly
<u>V-32</u>	08/01/06	P2N2C, P2N2S P2P2C, P2P2S	Pin Mounting Assembly 4 - Way Adjustable Assembly
<u>V-33</u>	08/01/06	P2R2C, P2R2S P2S2C, P2S2S	Pin Mounting Assembly 4 - Way Adjustable Assembly 4 - Way Adjustable Assembly
<u>V-34</u>	08/01/06	P3R2C, P3R2S P3S2C, P3S2S	Pin Mounting Assembly 4 - Way Adjustable Assembly 4 - Way Adjustable Assembly

PIN MOUNTING ASSEMBLY KEY SHEET 2-WAY ADJUSTABLE ASSEMBLIES ™



Assembly 08/01/06



2-Way Adjustable

NOTES: 1. LOCATING PINS, SCREWS & DOWELS NOT INCLUDED WITH ASSEMBLIES

- 2. PIN RETAINERS IN THIS SECTION HAVE M10 X 1.5 TAPPED HOLES. EXCEPT AS NOTED.
- 3. SPACER & SHIM QUANTITIES PER CUSTOMER SPECIFICATIONS.

PIN MOUNTING ASSEMBLY KEY SHEET 2-WAY ADJUSTABLE ASSEMBLIES



PP E F G H

1
2
3

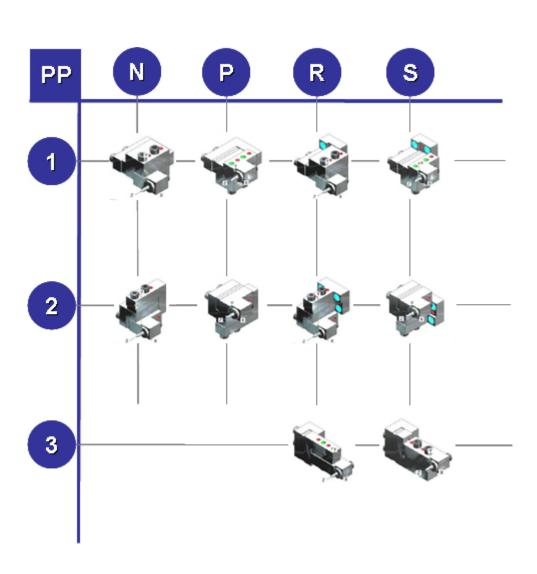
2-Way Adjustable

NOTES: 1. LOCATING PINS, SCREWS & DOWELS NOT INCLUDED WITH ASSEMBLIES

- 2. PIN RETAINERS IN THIS SECTION HAVE M10 X 1.5 TAPPED HOLES. EXCEPT AS NOTED.
- 3. SPACER & SHIM QUANTITIES PER CUSTOMER SPECIFICATIONS.

PIN MOUNTING ASSEMBLY KEY SHEET 4 -WAY ADJUSTABLE ASSEMBLIES





4-Way Adjustable

- NOTES: 1. LOCATING PINS, SCREWS & DOWELS NOT INCLUDED WITH ASSEMBLIES
 - 2. PIN RETAINERS IN THIS SECTION HAVE M10 X 1.5 TAPPED HOLES. EXCEPT AS NOTED.
 - 3. SPACER & SHIM QUANTITIES PER CUSTOMER SPECIFICATIONS.

PIN MOUNTING ASSEMBLY KEY SHEET 2 & 4 -WAY ADJUSTABLE ASSEMBLIES ™



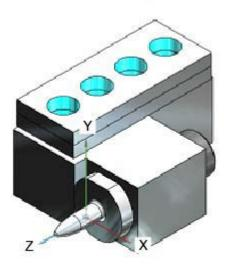
Assembly 08/01/06

Pin d
Row L
Column B
Spacer N
Spacer N
C-Carbon Steel

EXAMPLE

NOTE: LIST PIN ASSEMBLY ON BOM AS FOLLOWS:


DET NO	SUB DET	NAME	MAT'L MANUFACT	SPECIFICATIONS	OPP	SHN	SOURCE
001		PIN ASM	NAAMS	PIA2C		1	Р
	001		NAAMS	APR030M		1	Р
	002		NAAMS	ASP450		1	Р
002							



NAAMS Assembly Code is for design purposes only. Individual pieces and quantities are to be ordered on the unit bill of material.

1A

P1A2C P1A2S

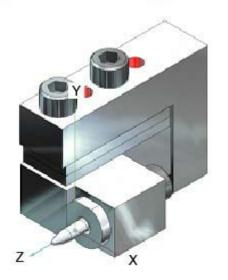


1B

P1B2C P1B2S



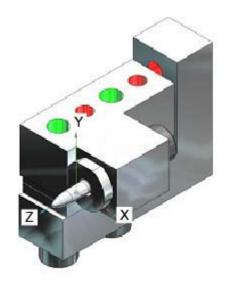
Assembly 08/01/06



NAAMS Assembly Code is for design purposes only. Individual pieces and quantities are to be ordered on the unit bill of material.

1C

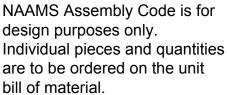
P1C2C P1C2S



1D

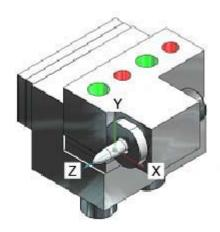
P1D2C P1D2S

NAAMS A design pu Individual are to be bill of mat





P1E2C P1E2S



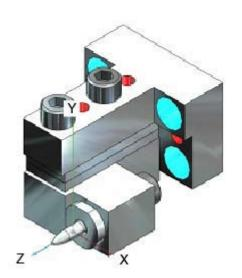
1F

P1F2C P1F2S



Assembly

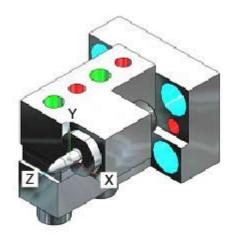
08/01/06



NAAMS Assembly Code is for design purposes only. Individual pieces and quantities are to be ordered on the unit bill of material.

1G

P1G2C P1G2S

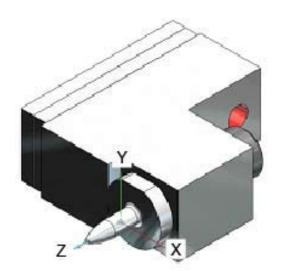


1H

P1H2C P1H2S

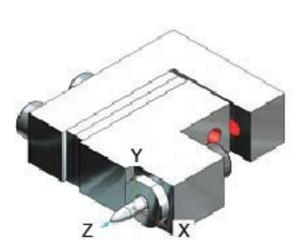


NAAMS Assembly Code is for design purposes only. Individual pieces and quantities are to be ordered on the unit bill of material.



2A

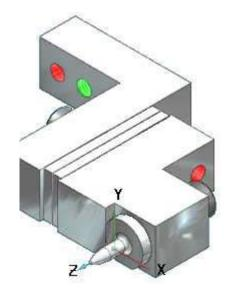
P2A2C P2A2S



NAAMS Assembly Code is for design purposes only. Individual pieces and quantities are to be ordered on the unit bill of material.

2B

P2B2C P2B2S



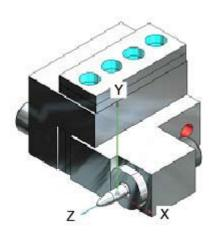
2C

P2C2C P2C2S



Assembly

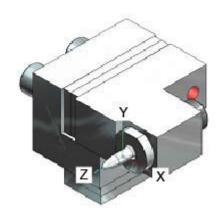
08/01/06



NAAMS Assembly Code is for design purposes only. Individual pieces and quantities are to be ordered on the unit bill of material.

2D

P2D2C P2D2S

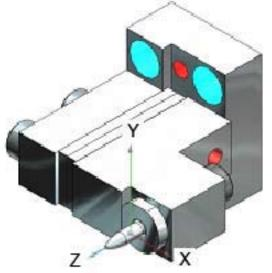


2E

P2E2C P2E2S

Ass embly

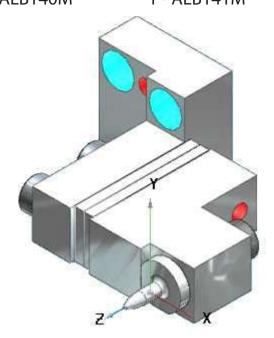
08/01/06



NAAMS Assembly Code is for design purposes only. Individual pieces and quantities are to be ordered on the unit bill of material.

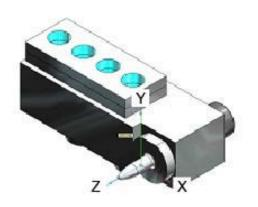
2F

P2F2C P2F2S



2G

P2G2C P2G2S

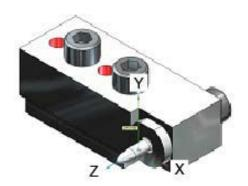


NAAMS Assembly Code is for design purposes only. Individual pieces and quantities are to be ordered on the unit bill of material.

3A

P3A2C P3A2S

NOTE: THIS PIN RETAINER HAS CLEARANCE HOLES FOR SCREWS



3B

P3B2C P3B2S

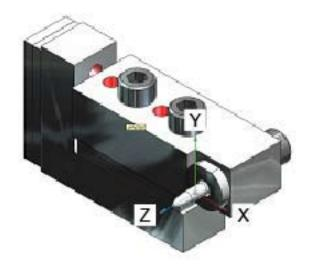
NOTE: THIS PIN RETAINER HAS CLEARANCE HOLES FOR SCREWS

NAAMS Assembly Code is for design purposes only. Individual pieces and quantities are to be ordered on the unit bill of material.

P3C2S

3C P3C2C

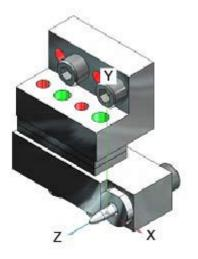
NOTE: THIS PIN RETAINER HAS CLEARANCE HOLES FOR SCREWS



3D

P3D2C P3D2S


NOTE: THIS PIN RETAINER HAS CLEARANCE HOLES FOR SCREWS



NAAMS Assembly Code is for design purposes only. Individual pieces and quantities are to be ordered on the unit bill of material.

3E

P3E2C P3E2S



3F

P3F2C P3F2S

NOTE: THIS PIN RETAINER HAS CLEARANCE HOLES FOR SCREWS

NAAMS Assembly Code is for

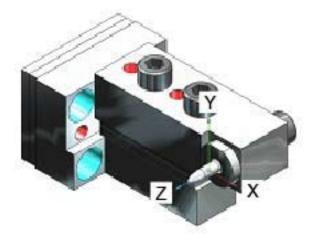
design purposes only. Individual pieces and quantities are to be ordered on the unit bill of material.

3G

P3G2C P3G2S

1 - APR070M 1 - APR071M * - ASP450 * - ASP450 1 - ALB150M 1 - ALB151M

NOTE: THIS PIN RETAINER HAS CLEARANCE HOLES FOR SCREWS

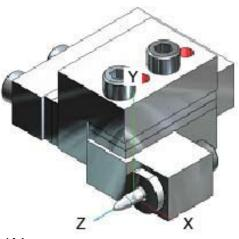


3H

P3H2C P3H2S

1 - APR070M 1 - APR071M * - ASP450 * - ASP450 1 - ALB150M 1 - ALB151M

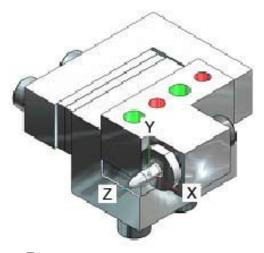
NOTE: THIS PIN RETAINER HAS CLEARANCE HOLES FOR SCREWS



NAAMS Assembly Code is for design purposes only. Individual pieces and quantities are to be ordered on the unit bill of material.

1N

P1N2C P1N2S 1 - APR030M 1 - APR031M * - ASP450 * - ASP450 1 - ALB112M 1 - ALB113M 1 - ALB070M 1 - ALB071M



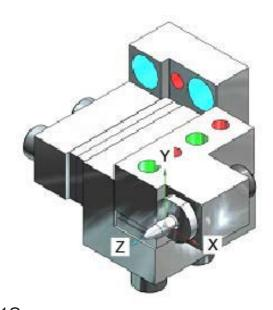
1P

P1P2C P1P2S

1R Z X

NAAMS Assembly Code is for design purposes only. Individual pieces and quantities are to be ordered on the unit bill of material.

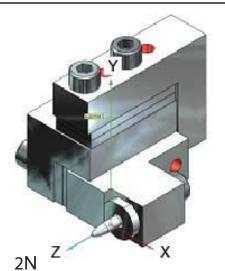
P1R2C P1R2S



1S

P1S2C P1S2S

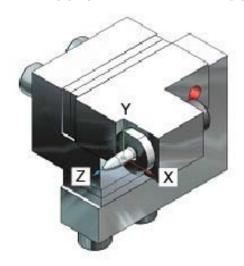
Assembly 08/01/06



NAAMS Assembly Code is for design purposes only. Individual pieces and quantities are to be ordered on the unit bill of material.

P2N2C

P2N2S 1 - APR040M 1 - APR041M * - ASP450 * - ASP450 1 - ALB115M 1 - ALB116M 1 - ALB070M 1 - ALB071M



2P

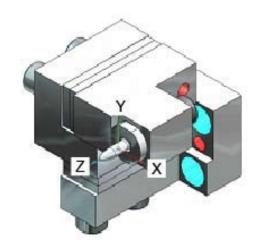
P2P2C P2P2S

1 - APR040M 1 - APR041M * - ASP450 * - ASP450 1 - ALB112M 1 - ALB113M 1 - ALB070M 1 - ALB071M

NAAMS Assembly Code is for design purposes only. Individual pieces and quantities are to be ordered on the unit bill of material.

2R

P2R2C P2R2S



2S

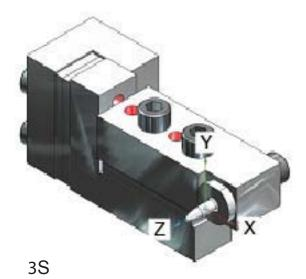
P2S2C P2S2S



NAAMS Assembly Code is for design purposes only. Individual pieces and quantities are to be ordered on the unit bill of material.

P3R2C P3R2S

3R



P3S2C P3S2S

NOTE: THIS PIN RETAINER HAS CLEARANCE HOLES FOR SCREWS